## TRU SELF- NATURAL







**WHITE** 1003



**MOON ROCK** 1152



PLATINUM 1171



SLATE



1174

CHARCOAL



1162

BLACK



1202

1112

SAND



**TERRA COTTA** 1054



SADDLE BROWN 1064



1084

1222

CHOCOLATE



BURNT SIENNA 1024



1172

1234


WALNUT



OLIVE GREEN 1192



CAPPUCCINO 1254



**SCARLET** 



**GOLD** 1092



1102

YELLOW



**EMERALD** 



PLET



ROYAL BLUE 1122

Samples shown should be used as a guide only. Results will vary due to aggregate, finishing techniques and environmental factors. To match specific color, jobsite testing should be done.

## TRU SELF- GRAY



\*GRAY 2000







TRU SP

GRAY



\*NATURAL

**IVORY** 4003N














TRU PC NATURAL


4000N

TRU PC GRAY


















\*NATURAL

3000N

**IVORY** 

**GRAY MIST** 

3014N

3000

3001

FRENCH GRAY 3261

**GRAY ASH** 

3172

**EBONY** 

3162

## **CUSTOMIZE THE LOOK OF YOUR FLOOR**

Add **TRU®azzo** to any of our TRU® Architectural Topping products for a unique customized look.

